


MONTHLY MEMBERSHIP PROGRESS REPORT

District 2 S3

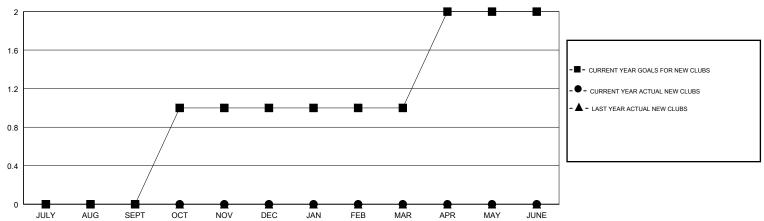
Results as of: 08/31/2017

GMT CA

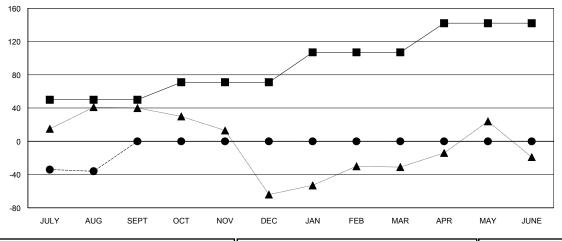


Clubs RESULTS FOR 2017-2018				Members			
				RESULTS FOR 2017-2018			
QUARTER	NEW CLUB GOAL	NEW CLUBS	DROPPED CLUBS	QUARTER	MEMBER GROWTH NET GOAL	MEMBER GROWTH ACTUAL	DROPPED MEMBERS ACTUAL (including transfers)
JULY/AUG/SEPT	0	0	0	JULY/AUG/SEPT	50	19	55
OCT/NOV/DEC	1	0	0	OCT/NOV/DEC	21	0	0
JAN/FEB/MAR	0	0	0	JAN/FEB/MAR	36	0	0
APR/MAY/JUNE	1	0	0	APR/MAY/JUNE	35	0	0

GOALS AND ACTUAL NEW CLUBS CUMULATIVE



GOALS AND ACTUAL MEMBERS CUMULATIVE



-■- MEMBER GROWTH NET GOAL	
- ● - MEMBER GROWTH ACTUAL	
- ▲ - LAST YEAR MEMBERSHIP ACTUAL	

1,239 (64.00%)

697 (36.00%)

DROPPED CLUBS: 0	
DROPPED MEMBERS	
DECEASED	3
CLUB CANCELLED	0
OTHER	52
TOTAL	55

11 CLUBS OF 52 ADDED 1 OR MORE	GENDER DIS	GENDER DISTRIBUTION	
NEW MEMBERS	MALE FEMALE	1,23 697	
	Women Percenta	ige Fiscal Year G	

	Women Percentage Fiscal Year Goal: 36%	
CLICK HERE FOR CUMULATIVE	TOTAL FAMILY UNIT MEMBERS 3	18
	FAMILY MEMBERS PAYING HALF 1 DUES	61